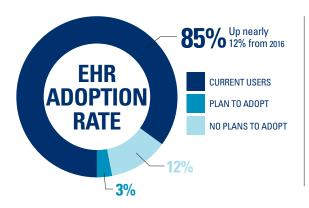
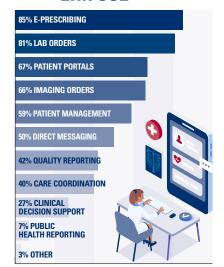
THE STATE OF EHRs IN TEXAS \$\times 2018

A TMA SURVEY OF TEXAS PHYSICIANS



NHO ENTERS DATA? 11% SCRIBE Half an manuacia 2015

EHR USE



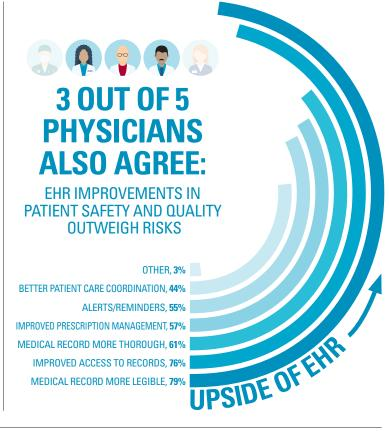
PHYSICIANS' OVERALL SATISFACTION WITH EHR

23% VERY SATISFIED 43% SOMEWHAT SATISFIED

20% SOMEWHAT DISSATISFIED

14% VERY DISSATISFIED







2016 30%

2018 46%

53% INCREASE



This infographic is based on the preliminary results (from 1,274 respondents) of TMA's June 2018 email survey of 44,364 Texas physicians.

Complete survey: texmed.org/ StateofEHRs2018

